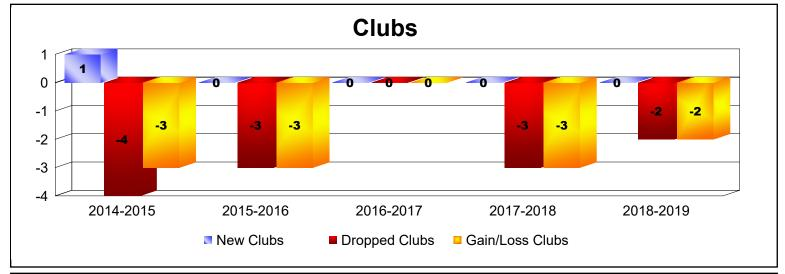
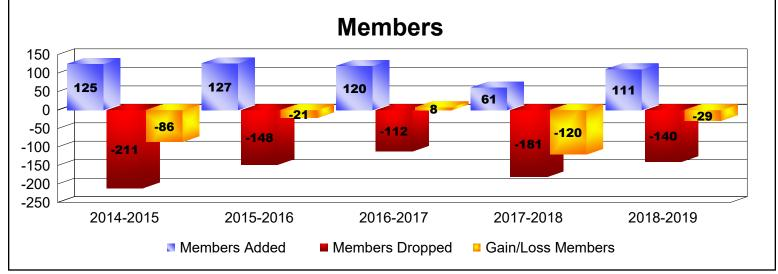
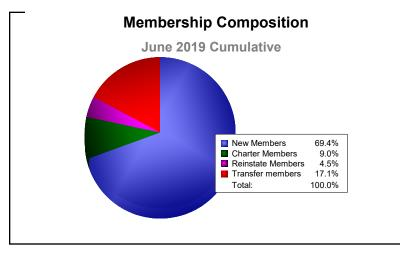
District 1 F

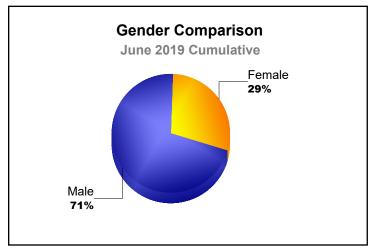
As of June 2019 Cumulative

Year	New Clubs	Dropped Clubs	Gain/ Loss Clubs	New Members	Charter Members	Reinstate Members	Transfer Members	Total Member Added	Total Members Dropped	Gain/ Loss Members
2014-2015	1	-4	-3	92	20	12	1	125	-211	-86
2015-2016	0	-3	-3	98	7	14	8	127	-148	-21
2016-2017	0	0	0	114	0	3	3	120	-112	8
2017-2018	0	-3	-3	43	0	10	8	61	-181	-120
2018-2019	0	-2	-2	77	10	5	19	111	-140	-29
Average	0	-2	-2	85	7	9	8	109	-158	-50









MBR0065 Page 1 of 1 10/23/2019 1:29:16PM